

# 22-23 Climate Survey for Students

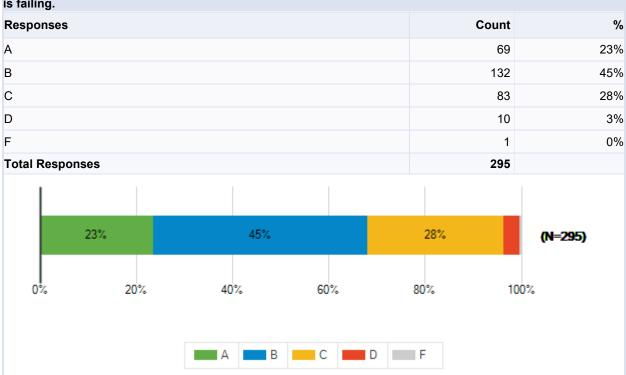
**Survey Results** 

#### **Navarro Middle School**

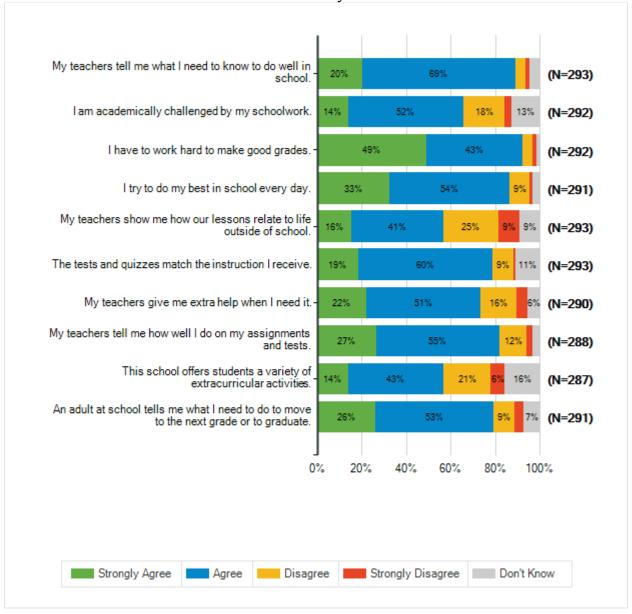
Lamar Consolidated ISD February 1 - March 21, 2023



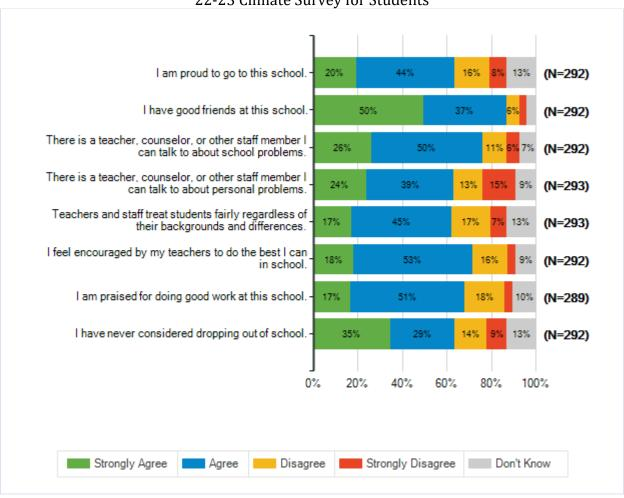
Students receive grades of A, B, C, D or F to report the quality of their work. What grade would you give the overall quality of the education at your school? On this scale, A represents outstanding, C is average and F is failing.



&r	bsp						
Нс	w strongly do you agree or d	lisagree wit	h each of th	e following sta	atements?		
		Strongly Agree	Agree	Disagree	Strongly Disagree	Don't Know	Total Responses
	My teachers tell me what I	60	201	13	5	14	
(a)	need to know to do well in school.	20%	69%	4%	2%	5%	293
	I am academically challenged	41	151	54	9	37	
(b)	by my schoolwork.	14%	52%	18%	3%	13%	292
	I have to work hard to make	144	125	14	4	5	
(c)	I have to work hard to make good grades.	49%	43%	5%	1%	2%	292
	I true to do mue boot in cobool	95	157	26	3	10	
(d)	I try to do my best in school every day.	33%	54%	9%	1%	3%	291
	My teachers show me how	46	120	73	27	27	
(e)	our lessons relate to life outside of school.	16%	41%	25%	9%	9%	293
	The tests and quizzes match	55	176	27	3	32	
(f)	the instruction I receive.	19%	60%	9%	1%	11%	293
	My togehere give me eytre	65	148	46	15	16	
(g)	My teachers give me extra help when I need it.	22%	51%	16%	5%	6%	290
	My teachers tell me how well	77	159	35	7	10	
(h)	I do on my assignments and tests.	27%	55%	12%	2%	3%	288
	This school offers students a	40	123	61	18	45	
(i)	variety of extracurricular activities.	14%	43%	21%	6%	16%	287
	An adult at school tells me	77	154	27	12	21	
(j)	what I need to do to move to the next grade or to graduate.	26%	53%	9%	4%	7%	291



&r	nbsp						
Нс	ow strongly do you agree or d	lisagree wit	h each of th	e following st	atements?		
		Strongly Agree	Agree	Disagree	Strongly Disagree	Don't Know	Total Responses
	I am proud to go to this	57	128	46	23	38	
(a)	school.	20%	44%	16%	8%	13%	292
	I have good friends at this	145	108	17	10	12	
(b)	school.	50%	37%	6%	3%	4%	292
	There is a teacher, counselor,	77	145	31	18	21	
(c)	or other staff member I can talk to about school problems.	26%	50%	11%	6%	7%	292
	There is a teacher, counselor, or other staff member I can	71	114	38	43	27	
(d)	talk to about personal problems.	24%	39%	13%	15%	9%	293
	Teachers and staff treat	50	132	51	21	39	
(e)	students fairly regardless of their backgrounds and differences.	17%	45%	17%	7%	13%	293
	I feel encouraged by my	53	156	46	11	26	
(f)	teachers to do the best I can in school.	18%	53%	16%	4%	9%	292
	Languagian different designs are ad-	49	147	53	10	30	
(g)	I am praised for doing good work at this school.	17%	51%	18%	3%	10%	289
		101	85	42	26	38	
(h)	I have never considered dropping out of school.	35%	29%	14%	9%	13%	292

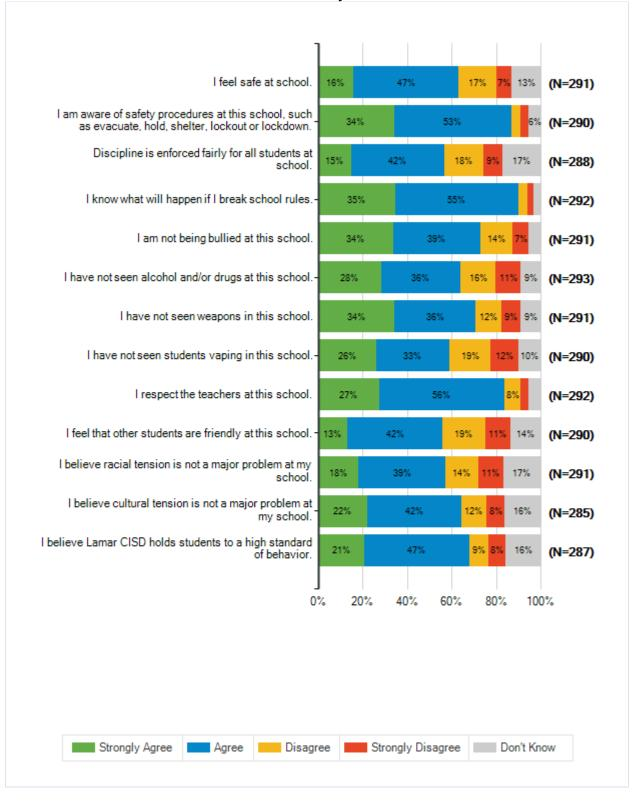


	ıbsp						
Ho	w strongly do you agree or d	isagree wit Strongly Agree	Agree	Disagree	Strongly Disagree	Don't Know	Total Response
	I receive support that	36	151	37	9	60	
(a)	addresses my individual needs.	12%	52%	13%	3%	20%	293
	I receive the support I need to	72	160	28	4	24	
b)	prepare for the next grade level/life after high school.	25%	56%	10%	1%	8%	288
		49	146	45	13	38	
(c)	My teacher(s) is/are available when needed.	17%	50%	15%	4%	13%	291
		36	121	78	25	34	
(d)	I adapt to changes easily.	12%	41%	27%	9%	12%	294
		31	102	77	52	29	
(e)	I handle frustrations well.	11%	35%	26%	18%	10%	291
	I can complete all my	34	112	87	24	36	
(f)	assignments in a timely manner.	12%	38%	30%	8%	12%	293
	I receive support that addres			12% 5	2% 13	20%	(N=293)
	I receive the support I ne grade le	ed to prepare evel/life after l	tor the next high school.	25%	56%	10% 8%	(N=288)
	My teacher(s) is/are	e available wl	hen needed	17%	50%	15% 13%	(N=291)
	I	adapt to char	nges easily	12% 41%	27%	9% 12%	(N=294)
		l handle frusti	rations well 1	1% 35%	26%	18% 10%	(N=291)
	I can complete all my assignr	ments in a tim	ely manner1	38%	30%	8% 12%	(N=293)
			0%	20%	40% 60%	80% 100%	6
	Strongly Agree	Agree	Disagre	e Stron	gly Disagree	Don't Knov	v

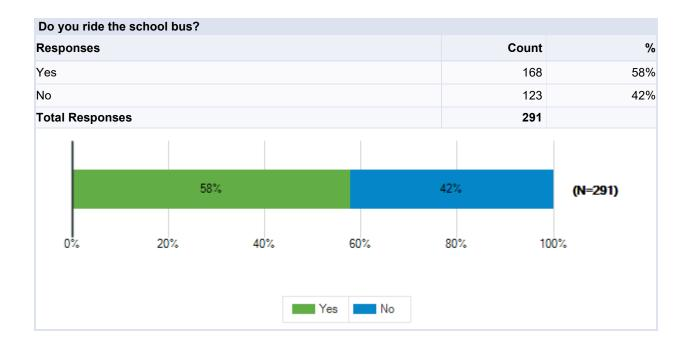
&r	bsp						
Нс	ow strongly do you agree or d	lisagree with	each of the	following sta	atements?		
		Strongly Agree	Agree	Disagree	Strongly Disagree	Don't Know	Total Responses
	A principal, teacher, guidance counselor, or college &	0	0	0	0	0	
(a)	career facilitator has given me advice on how to apply for scholarships.	0%	0%	0%	0%	0%	0
	A principal, teacher, guidance counselor, or college & career facilitator has given	0	0	0	0	0	
(b)		0%	0%	0%	0%	0%	0
	A principal, teacher, guidance counselor, or college &	0	0	0	0	0	
(c)	career facilitator has explored post-high school career and education paths with me.	0%	0%	0%	0%	0%	0
	TI	here were n	o response	es to this qu	iestion.		

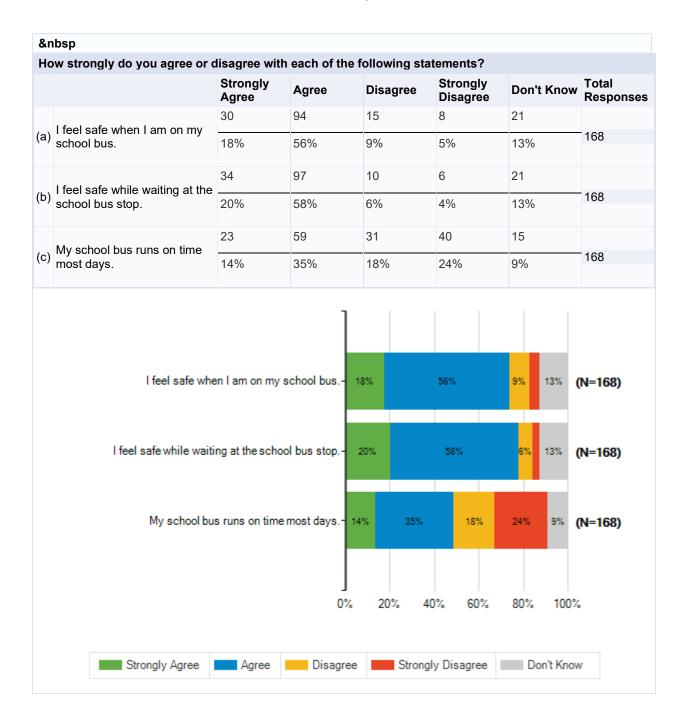
		Strongly Agree	Agree	Disagree	Strongly Disagree	Don't Know	Total Responses
	NAL manageta/autandiana ank man	116	126	26	14	13	-
a)	My parents/guardians ask me about my day at school.	39%	43%	9%	5%	4%	295
	My parents/guardians	49	124	78	18	26	
	participate in school activities with me.	17%	42%	26%	6%	9%	295
	My parents/guardians communicate with my	63	116	49	12	53	
	communicate with my teachers about how I am doing in school.	22%	40%	17%	4%	18%	293
	My parents/guardians or other family members help	106	120	31	15	21	
1)	me with my homework if I ask.	36%	41%	11%	5%	7%	293
	My parents/guardians ask me	e about my da	av at school	39%	43%	9%	N=205)
	My parents/guardians ask me	e about my da	ay at school	39%	43%	9%	N=295)
	My parents/guardians ask me My parents/guardians partic						N=295) N=295)
	My parents/guardians partic	cipate in scho	ool activities with me.	17% 42		6% 6% 9% (	
	My parents/guardians partic  My parents/guardians comm about to  My parents/guardians or other	cipate in scho unicate with now I am doir	ool activities with me. my teachers ng in school.	17% 42	2% 2	6% 6% 9% ( % 18% (	N=295)
	My parents/guardians partic  My parents/guardians comm about to  My parents/guardians or other	cipate in scho unicate with now I am doir	ool activities with me. my teachers ng in school.	17% 42	2% 2 40% 17	6% 6% 9% ( % 18% (	N=295) N=293)

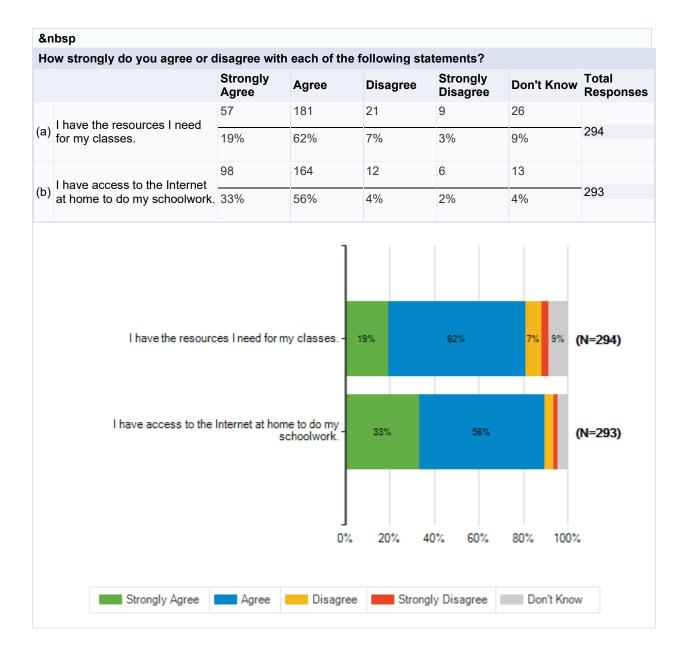
&n	bsp						
Но	w strongly do you agree or d	isagree wit	h each of th	e following sta	atements?		
		Strongly Agree	Agree	Disagree	Strongly Disagree	Don't Know	Total Responses
		47	137	49	20	38	
(a)	I feel safe at school.	16%	47%	17%	7%	13%	291
	I am aware of safety procedures at this school,	99	153	12	10	16	
(b)	such as evacuate, hold, shelter, lockout or lockdown.	34%	53%	4%	3%	6%	290
	Dissipling is suffered fairly	43	120	51	25	49	
(c)	Discipline is enforced fairly for all students at school.	15%	42%	18%	9%	17%	288
	Linous what will be propriet	101	162	11	9	9	
(d)	I know what will happen if I break school rules.	35%	55%	4%	3%	3%	292
	I am not being bullied at this	98	114	42	21	16	
(e)	school.	34%	39%	14%	7%	5%	291
	I have not seen alcohol	83	105	46	32	27	
(f)	I have not seen alcohol and/or drugs at this school.	28%	36%	16%	11%	9%	293
	I have not seen weapons in	100	106	34	25	26	
(g)	this school.	34%	36%	12%	9%	9%	291
	I have not seen students	76	95	54	36	29	
(h)	vaping in this school.	26%	33%	19%	12%	10%	290
	I reapport the teachers of this	80	164	22	10	16	
(i)	I respect the teachers at this school.	27%	56%	8%	3%	5%	292
	I feel that other students are	39	123	56	32	40	
(j)	friendly at this school.	13%	42%	19%	11%	14%	290
	I believe racial tension is not	53	114	42	33	49	
(k)	a major problem at my school.	18%	39%	14%	11%	17%	291
	I believe cultural tension is	63	120	33	23	46	
(I)	not a major problem at my school.	22%	42%	12%	8%	16%	285
	I believe Lamar CISD holds	60	135	25	22	45	
(m)	students to a high standard of behavior.	21%	47%	9%	8%	16%	287

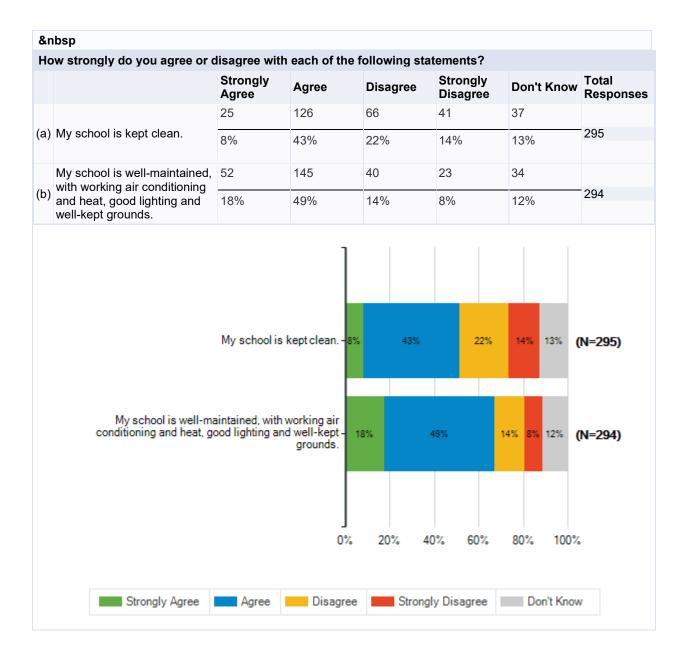


	llying						
		Strongly Agree	Agree	Disagree	Strongly Disagree	Don't Know	Total Responses
	If I tell a teacher or other adult that someone is bullying me,	64	125	39	20	43	
a)	that person will do something to help.	22%	43%	13%	7%	15%	291
	Chudanta hana madra it alaan	29	90	73	51	47	
b)	Students here make it clear that bullying is not tolerated.	10%	31%	25%	18%	16%	290
	Teachers here make it clear	93	135	21	14	28	
c)	that bullying is not tolerated.	32%	46%	7%	5%	10%	291
	If I tell a teacher or otl bullying me, that person v			22%	43% 1	3% <b>7%</b> 15% <b>(</b>	N=291)
				22%	43% 1	3% 7% 15% (	N=291)
		will do somet	hing to help.	22%	43% 1	,	N=291) N=290)
	bullying me, that person v	will do somet	hing to help. Thing to help.			,	,
	bullying me, that person v	will do somet t clear that bu	hing to help. This is not tolerated.			18% 16% (	Í
	bullying me, that person v Students here make it	will do somet t clear that bu	llying is not tolerated.	0% 31%	25%	18% 16% (	N=290)
	bullying me, that person v Students here make it	will do somet t clear that bu	llying is not tolerated. 1	0% 31% 32%	25% 46%	18% 16% (i	N=290) N=291)
	bullying me, that person v Students here make it	will do somet t clear that bu	llying is not tolerated.	0% 31% 32%	25%	18% 16% (	N=290) N=291)



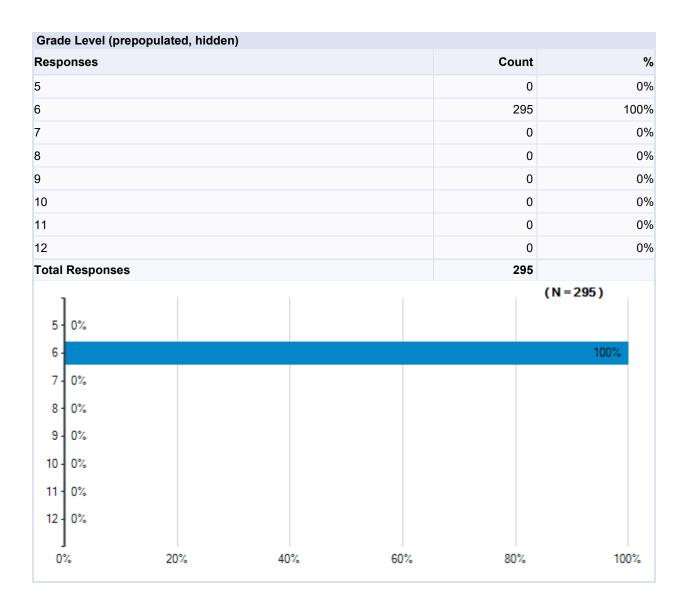


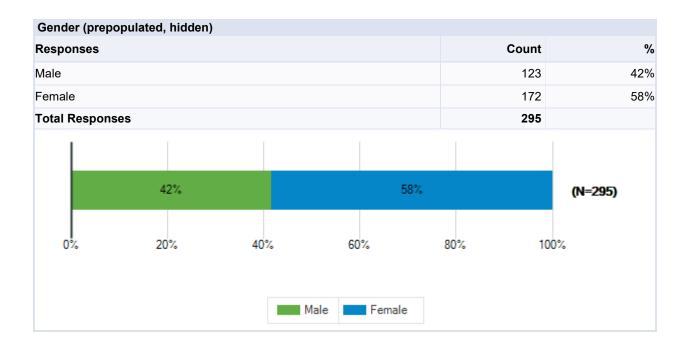


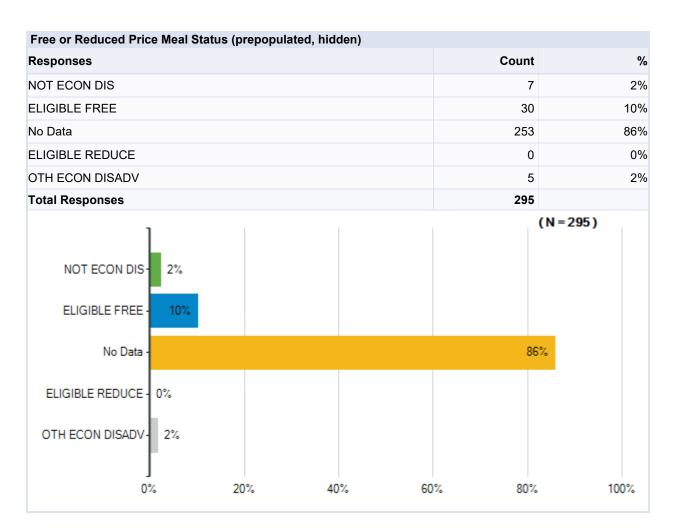


#### **Overall Perceptions of Equity** Thinking about Lamar CISD, how strongly do you agree or disagree with each of the following statements? Strongly Strongly **Total** Agree Disagree **Don't Know** Agree Disagree Responses 57 151 13 9 61 All students have equitable 291 (a) access and opportunity to 4% 20% 52% 3% 21% succeed. 9 49 123 17 91 The district distributes 289 (b) resources equitably to all 17% 43% 6% 3% 31% schools in the district. The campus equitably 46 113 19 6 103 represents students and (c) families of diverse 287 16% 39% 7% 2% 36% backgrounds. 38 106 17 7 122 (d) Curriculum materials are culturally diverse. 290 13% 37% 6% 2% 42% All students have equitable access and opportunity to 20% 52% 21% (N=291)succeed. The district distributes resources equitably to all 31% (N=289)schools in the district. The campus equitably represents students and families 39% 36% (N=287)of diverse backgrounds. Curriculum materials are culturally diverse. - 13% 42% (N=290) 0% 20% 40% 60% 80% 100% Strongly Agree Strongly Disagree Don't Know Agree Disagree

#### **Culture and Climate** Thinking about your school, how strongly do you agree or disagree with each of the following statements? Strongly Strongly Agree Disagree **Don't Know** Agree Disagree Responses 92 150 7 10 33 School leaders and staff at (a) my school are welcoming to 292 32% 51% 2% 3% 11% families of all cultures. 7 School leaders and staff at 152 8 80 45 my school are welcoming to 292 families of all economic 27% 52% 3% 2% 15% backgrounds. School leaders and staff at 92 152 7 7 33 my school are welcoming to (c) families of all 291 32% 2% 2% 11% 52% races/ethnicities. 97 141 5 40 School leaders and staff at (d) my school are welcoming to 292 33% 48% 3% 2% 14% families of all religions. School leaders and staff at 95 142 8 6 41 my school are welcoming to 292 families who speak 33% 49% 3% 2% 14% languages other than English. School leaders and staff at my school are welcoming to 32% 51% (N=292)families of all cultures. School leaders and staff at my school are welcoming to 27% 52% 15% (N=292)families of all economic backgrounds. School leaders and staff at my school are welcoming to 32% 52% (N=291)families of all races/ethnicities. School leaders and staff at my school are welcoming to 33% 48% 14% (N=292)families of all religions. School leaders and staff at my school are welcoming to 33% 49% (N=292)families who speak languages other than English. 0% 20% 40% 60% 80% 100% Strongly Agree Agree Disagree Strongly Disagree Don't Know



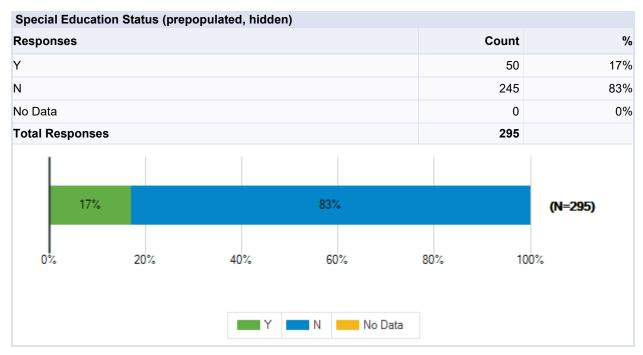


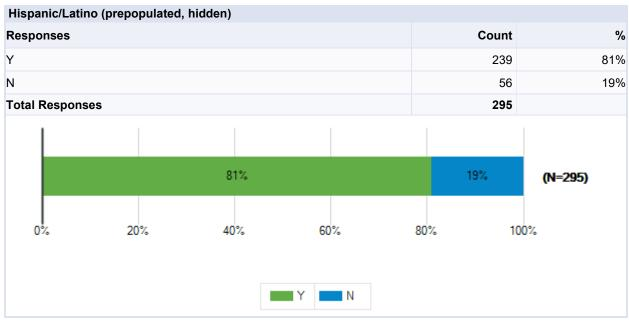


Language Spoken at Home(prepopulated, hidden) Responses	Count	%
AFRIKAANS	0	0%
AKAN	0	0%
ALBANIAN, TOSK	0	0%
AMHARIC	0	0%
ARABIC	1	0%
BALINESE	0	0%
BENGALI	0	0%
BOSNIAN	0	0%
BURMESE	0	0%
CAMBODIAN	0	0%
CANTONESE	0	0%
CEBUANO	0	0%
CHAOCHOW/TEOCHIU	0	0%
CHINESE	0	0%
CROATIAN	0	0%
CROW	0	0%
CZECH	0	0%
EFIK	0	0%
ENGLISH	183	62%
ESKIMO	0	0%
ESTONIAN	0	0%
ETHIOPIC	0	0%
EWE	0	0%
FARSI	0	0%
FINNISH	0	0%
FRENCH	0	0%
FUKIEN/HOKKIEN	0	0%
GERMAN	0	0%
GUJARATI	0	0%
HAINANESE	0	0%
HAITIAN-CREOLE	0	0%
HAKKA	0	0%
HAUSA	0	0%
HEBREW	0	0%
HINDI	0	0%
HUNGARIAN	0	0%
IBO/IGBO	0	0%
ILONGGO	0	0%

22 25 diffiate barvey for beateries		
INDONESIAN	0	0%
ITALIAN	0	0%
JAPANESE	0	0%
KACHE	0	0%
KONKANI	0	0%
KOREAN	0	0%
KRIO	0	0%
KURDISH	0	0%
LAOTIAN	0	0%
LINGALA	1	0%
LITHUANIAN	0	0%
LUGANDA	0	0%
MALAY	0	0%
MALAYALAM	0	0%
MANDARIN	0	0%
MANDE	0	0%
MARATHI	0	0%
NATIVE AMERICAN LANGUAGES	0	0%
NEPALI	0	0%
NORWEGIAN	0	0%
No Data	0	0%
ORIYA	0	0%
OTHER LANGUAGES	0	0%
PANJABI	0	0%
PASHTO	2	1%
PILIPINO	0	0%
POLISH	0	0%
PORTUGUESE	0	0%
RUSSIAN	0	0%
SAMOAN	0	0%
SERBIAN	0	0%
SHANGHAI	0	0%
SHONA	0	0%
SIKKIMESE	0	0%
SINDHI	0	0%
SINHALESE	0	0%
SOMALI	0	0%
SOTHO	0	0%
SPANISH	106	36%
SWAHILI	0	0%
SWEDISH	0	0%

TAIWANESE/FORMOSAN/MIN NAN	0	0%
TAMIL	0	0%
TELUGU	0	0%
THAI	0	0%
TIBETAN	0	0%
TIGRINYA	0	0%
TIWA	0	0%
TURKISH	0	0%
UKRAINIAN	0	0%
URDU	0	0%
VIETNAMESE	0	0%
YORUBA	2	1%
Total Responses	295	





Asian 2 American Indian or Alaskan Native 13 Black or African American 43 Native Hawaiian or Other Pacific Islander 2	Responses		Coun	t	%
American Indian or Alaskan Native  Black or African American  Native Hawaiian or Other Pacific Islander  2  Total Responses  (N = 295)	White		235	5	80%
Black or African American  Native Hawaiian or Other Pacific Islander  Total Responses  295  (N = 295)	Asian		2	<u>&gt;</u>	1%
Native Hawaiian or Other Pacific Islander  Total Responses  (N = 295)  White  Asian - 1%	American Indian or Alaskan Native		13	3	4%
Total Responses 295  (N = 295)  White - 80%	Black or African American		43	3	15%
(N = 295)  White - 80%  Asian - 1%	Native Hawaiian or Other Pacific Islander		2	<u>&gt;</u>	1%
White - 80% Asian - 1%	Total Responses		295	5	
Native Hawaiian or Other Pacific Islander - 1%	Asian - 1%  American Indian or Alaskan Native - 4  Black or African American -		80	%	

